### ANNEX IV

#### 'ANNEX V

Template periodic disclosure for the financial products referred to in Article 9, paragraphs 1 to 4a, of Regulation (EU) 2019/2088 and Article 5, first paragraph, of Regulation (EU) 2020/852

Product name: Taaleri SolarWind III CEE SCSp Legal entity identifier: B276439

### Sustainable investment

means an investment in an economic activity that contributes to an environmental or social objective, provided that the investment does not significantly harm any environmental or social objective and that the investee companies follow good governance practices.

classification system laid down in Regulation (EU) 2020/852 establishing a list of environmentally sustainable economic activities. That Regulation does not include a list of socially

sustainable economic activities. Sustainable investments with an environmental objective might be aligned with the Taxonomy or not.

The EU Taxonomy is a

### Sustainable investment objective

Did ti	nis financial product have a sustainab	le investment objective?
••	× Yes	No
×	It made sustainable investments with an environmental objective: 89,6%  in economic activities that qualify as environmentally sustainable under the EU Taxonomy  in economic activities that do not qualify as environmentally sustainable under the EU Taxonomy	It promoted Environmental/Social (E/S) characteristics and while it did not have as its objective a sustainable investment, it had a proportion of% of sustainable investments  with an environmental objective in economic activities that qualify as environmentally sustainable under the EU Taxonomy  with an environmental objective in economic activities that do not qualify as environmentally sustainable under the EU Taxonomy  with a social objective
	It made sustainable investments with a social objective:%	It promoted E/S characteristics, but <b>did not</b> make any sustainable investments



## To what extent was the sustainable investment objective of this financial product met?

The fund has sustainable investment as an objective. It has attained this goal during the reference period by investing in the development of renewable energy production facilities and battery energy storage systems (referred to as "Development portfolio") as well as the construction of two battery energy storage assets and one onshore wind asset.

The financial market participant (Taaleri Energia Fund Management, 'the manager') has assessed that the fund development portfolio will contribute to significant  $CO_2$  emission avoidance and its investments will be EU Taxonomy-aligned investments once they reach the construction or operational phase. Before that, the sustainability of the development portfolio investments is ensured by controlling the development process, meaning that the manager ensures that the development process follows EU Taxonomy's criteria relating to the substantial contribution to climate change mitigation as well as the DNSH criteria.

Sustainability indicators measure how the sustainable objectives of this financial product are attained. The manager confirms that the fund's strategy is to invest only in assets that make it possible to avoid  $CO_2$  emissions and/or balance the electricity grid once operational during the assets' lifetime following Article 9, paragraph 3 of the SFDR regulation. The sustainable investment objective of the fund was met during the reference period, as all of the investments of the financial product were made in environmentally sustainable economic activities under the SFDR (EU/2019/2088), i.e. either to development portfolio investments or to battery energy storage system assets and onshore wind farms.

### How did the sustainability indicators perform?

Sustainability indicator	2024
Renewable energy capacity [MW]	-
Renewable energy produced [MWh]	-
Number of households supplied with energy	-
Greenhouse gas reductions or avoidance [tCO2e]	-
Times renewable energy is transferred into high-demand hours [h]	-
Hours of electricity grid balancing supplied [h]	-
Renewable energy capacity developed [GW]	2.53
Environmental incidents	0
Breaches of environmental permits	0
Hours worked (during the construction phases) [h]	11 642
Fatalities	0
Loss Time Incidents	0
Community fund contributions [€]	29 703
Received grievances through grievance mechanism procedures	0

Information used is from the actual data reports from the investments. The indicator data is not verified by a third party or audited.

### ...and compared to previous periods?

Sustainability indicator	2024	2023	change
Renewable energy capacity [MW]	-	-	-
Renewable energy produced [MWh]	-	-	-
Number of households supplied with energy	-	-	-
Greenhouse gas reductions or avoidance [tCO₂e]	-	-	-
Times renewable energy is transferred into high-demand hours [h]	-	-	-
Hours of electricity grid balancing supplied [h]	-	-	-
Renewable energy capacity developed [GW]	2.53	8.2	-69%
Environmental incidents	0	-	-
Breaches of environmental permits	0	-	-
Hours worked (during the construction phases) [h]	11 642	-	-
Fatalities	0	-	-
Loss Time Incidents	0	-	-
Community fund contributions [€]	29 703	-	-
Received grievances through grievance mechanism procedures	0	-	-

Information used is from the actual data reports from the investments. The indicator data is not verified by a third party or audited.

### How did the sustainable investments not cause significant harm to any sustainable investment objective?

To ensure that the sustainable investments do not cause significant harm to any sustainable investment objectives, the manager has decided to consider all the mandatory principal adverse impact indicators set out in the regulation EU/2022/1288 annex I Table 1 for the fund sustainable investments. In addition, to fully be aligned with the regulation and to ensure not cause significant harm to any of the objectives, one voluntary indicator from Table 2 and one voluntary indicator from Table 3 are also taken into account. Therefore, a total of 16 different principal adverse indicators are continuously monitored and annually reported. The voluntary indicators are chosen based on the materiality analysis conducted by the manager and those represent the investments' most relevant adverse impacts and are aligned with the fund strategy to reduce emissions. The investments undergo due diligence and environmental impact assessment processes to ensure DNSH compliance.

Within the Development portfolio, DNSH criteria are implemented at a policy and assessment level. This means conducting physical climate change risk assessments, planning and ensuring proper waste management, conducting environmental impact assessments and following policies that are aligned with OECD Guidelines for Multinational Enterprises and the UN Guiding Principles on Business and Human Rights.

### How were the indicators for adverse impacts on sustainability factors taken into account?

All the mandatory and two additional principal adverse impact indicators are taken into account at a strategy, policy, process and/or contractual level. The manager monitors the investments continuously and reports on the impacts on fund and manager level. For example, the fund strategy excludes investing in other sectors than renewable energy, and appropriate waste management plans and health and safety guidelines are created in accordance with policy requirements. All the investments have their own Environmental and Social Management System, the aim of which is to guide the practical implementation of the manager's ESG policy. All investment targets regularly report all mandatory and the two additional chosen indicators according to the instructions and methods set out in the EU SFDR regulation (EU/2019/2088) and (EU/2020/1288). In addition to data collection and monitoring, the manager ensures that actions to reduce the impacts are taken when applicable.

# Were sustainable investments aligned with the OECD Guidelines for Multinational Enterprises and the UN Guiding Principles on Business and Human Rights? Details:

Yes. Investment targets are committed to following the recommendations of the OECD Guidelines and UN Guiding Principles and align with the minimum safeguards criteria by committing to Taaleri Energia ESG Policy, Taaleri Energia Partner Code of Conduct or via the investment target's or its contractor's commitments, which have been inspected by the manager.



Principal adverse impacts are the most significant negative

decisions on sustainability factors

and employee

bribery matters.

relating to

impacts of investment

environmental, social

matters, respect for

human rights, anticorruption and anti-

## How did this financial product consider principal adverse impacts on sustainability factors?

The fund reduces and reports its principal adverse impacts on sustainability factors defined in Annex I of (EU) 2022/1288. The fund monitors and reports measures related to the indicators and sets goals for the next reference period based on the adverse impacts caused. The manager collects real data from investees, and strives to continuously enhance internal practices for greater accuracy and efficiency.

Indicators related to greenhouse gas emissions are mainly taken into account by i) aligning the fund's activities with the manager's ESG principles and ii) aligning investments with NZAM. The fund strategy is exclusive and the manager has excluded all investments active in the fossil fuel sector or controversial weapons.

Indicator related to biodiversity is taken into account during the development phase of the investments. The manager ensures that the investments would not be developed in or near sensitive biodiversity areas or impact the areas negatively. The general "Do No Significant Harm" (DNSH) criteria under the EU Taxonomy for Biodiversity mandates that investments undergo an Environmental Impact Assessment (EIA) or a screening pursuant to Directive 2011/92/EU or adhere to International Finance Corporation (IFC) standards. Following this assessment, the requisite mitigation measures must be implemented. The manager ensures that environmental impacts are sufficiently assessed before any investment commitment.

Indicators related to water and waste are taken into account with the investment waste management plan and other site agreements. The manager ensures that the waste is handled accordingly and that no emissions to water are caused.

Indicators related to social and employee matters are taken into account with the manager's policies, KYC process, construction and operation agreements. It is worth noting that neither the fund nor the investee companies have direct employees.



### What were the top investments of this financial product?

Largest investments	Sector	% Assets	Country	
Development portfolio	-	44.8	-	_
Čibuk II	Wind, renewable energy	24.1	Serbia	

The table above represents the proportion of the top investments calculated as a quarterly average representing the reporting period.






### What was the proportion of sustainability-related investments?

When considering all investments (including cash, which is considered as "not sustainable" investment), 89.6% of the investments made are in economic activities that qualify as sustainable investments under the EU SFDR Regulation (2019/2088 Art 2).

### What was the asset allocation?

The manager considers that 35% of the sustainable investments are EU Taxonomy aligned with an environmental objective of Climate Change Mitigation. 65% of the sustainable investments are not EU Taxonomy aligned nor eligible. It should be noted that there may be some amount of cash in the fund account that is not yet invested or returned. Due to cash, the fund's asset allocation is not 100% to sustainable investments.



Asset allocation describes the share of investments in specific

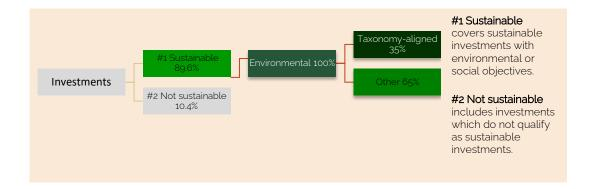
assets

### Enabling activities

directly enable other activities to make a substantial contribution to an environmental objective

### Transitional activities are economic activities

for which low-carbon alternatives are not yet available and that have greenhouse gas emission levels corresponding to the best performance.



### In which economic sectors were the investments made?

Sector	
36000	

Renewable energy, wind power

19/

The manager has ensured that there was no revenue from exploration, mining, extraction, production, processing, storage, refining or distribution, including transportation, storage and trade, of fossil fuels, as defined in Article 2, point (62), of Regulation EU/2018/1999 of the European Parliament and the Council (8).



### To what extent were sustainable investments with an environmental objective aligned with the EU Taxonomy?

The manager has assessed that 35% of the fund investments that are considered sustainable investments are EU Taxonomy aligned. The fund investments' economic activity is constructing of electricity generation from wind power, and the substantial contribution is to the environmental objective of climate change mitigation under the EU Taxonomy.

The manager considers that all investments fulfil the environmental objective technical screening criteria for the Do no significant harm criteria ('DNSH'). Physical climate change risks are assessed according to the IPCC AR6 report RCP2.5-RCP8.5 scenarios, and material risks identified have adaptation plans. The manager has assessed waste and recyclability for the investments' entire lifecycle and ensures maximal reuse or recycling at the end of the investments' lifetime. The manager ensured that the investments were not located in or near biodiversity-sensitive areas.

Minimum social safeguards and good governance are ensured via the manager's policies available on the manager's website (Taaleri Energia Partner Code of Conduct, Taaleri Plc. Code of Conduct and Taaleri Energia ESG Policy). KYC processes and good governance are considered as minimum requirements. The manager conducted comprehensive training for employees during the reference period focusing on sustainable investments, anti-corruption, bribery, human rights and fair competition. A third-party audit was conducted to assess that the manager's practises and policies are aligned with the Article 9 requirements during the reference period. No need for improvement was found.

Did the financial product invest in fossil gas and/or nuclear energy related activities
complying with the EU Taxonomy¹?

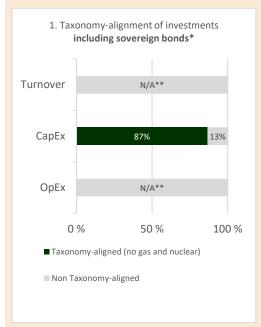
	Yes:				
		ln	fossil	gas	In nuclear energy
×	No				

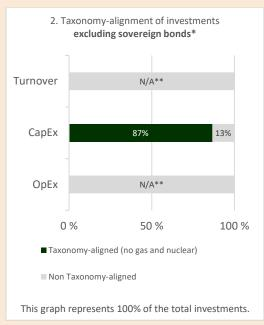
<sup>&</sup>lt;sup>1</sup> Fossil gas and/or nuclear related activities will only comply with the EU Taxonomy where they contribute to limiting climate change ("climate change mitigation") and do no significant harm to any EU Taxonomy objective - see explanatory note in the left hand margin. The full criteria for fossil gas and nuclear energy economic activities that comply with the EU Taxonomy are laid down in Commission Delegated Regulation (EU) 2022/1214.

Taxonomy-aligned activities are expressed as a share of

- turnover reflecting the share of revenue from green activities of investee companies
- capital expenditure (CapEx) showing the green investments made by investee companies, e.g. for a transition to a green economy.
- operational expenditure (OpEx) reflecting green operational activities of investee companies.

The graphs below show in green the percentage of investments that were aligned with the EU Taxonomy. As there is no appropriate methodology to determine the taxonomy-alignment of sovereign bonds\*, the first graph shows the Taxonomy alignment in relation to all the investments of the financial product including sovereign bonds, while the second graph shows the Taxonomy alignment only in relation to the investments of the financial product other than sovereign bonds.





\* For the purpose of these graphs, 'sovereign bonds' consist of all sovereign exposures.

### What was the share of investments made in transitional and enabling activities.

The share of investments made in transitional activities was 0%. The share of investments made in enabling activities was 0%.

How did the percentage of investments aligned with the EU Taxonomy compare with previous reference periods?

	2024	2023	Change
Percentage of investments aligned with the EU Taxonomy	35	0	+35



## What was the share of sustainable investments with an environmental objective that were not aligned with the EU Taxonomy?

The share of sustainable investments with an environmental objective that were not aligned with the EU Taxonomy was 65% during the reporting period. The percentage represents the share of year-end. These investments were made into the development portfolio. The development of renewable energy production facilities (wind and solar) and battery energy storage assets are not classified under the EU Taxonomy. However, the manager assesses that while developing the projects, it can ensure projects are high-quality and fully control the process from day one. This allows the manager to develop projects following EU Taxonomy criteria for the economic activity of electricity generation from wind power, electricity generation using solar photovoltaic technology and the construction and operation of battery energy storage systems.

environmental

Taxonomy.

objective that do not

take into account the

<sup>\*\*</sup>There was no turnover or operational expenditures from the investments during the reference period.



### What was the share of socially sustainable investments?

n/a



## What investments were included under "not sustainable", what was their purpose and were there any minimum environmental or social safeguards?

The manager assesses that investments included in "not sustainable" are in the form of cash available on the account at the end of the reference period. The manager confirms that despite the fund objective of making 98% sustainable investments, some amount of cash is acceptable according to SFDR EU/2019/2088. The purpose of the cash is to fund expenses. The cash has been retained for working capital purposes. The cash variables are kept only for a short period and not for any mandatory or fund strategy purposes. Investments included in "not sustainable" follow the fund strategy and, therefore, also minimum social safeguards. The cash is from sustainable investments or capital called from investors.



Reference benchmarks

are indexes to measure whether the financial

product attains the

sustainable objective.

## What actions have been taken to attain the sustainable investment objective during the reference period?

The fund's sustainable investment objective was attained by developing onshore wind and solar facilities and battery energy storage systems and by constructing an onshore wind farm.

The manager ensured that proper and sufficient clauses relating to sustainable investment were integrated into contracts. In addition, the manager ensured that the investment fulfilled the EU Taxonomy criteria before the investment was made. During the construction, the manager monitored quarterly the investment's adverse impacts and sustainable indicators. The continuous progress of the construction was done by the manager via a third-party technical and construction manager. Since two of the investments were located outside the EU, an IFC Performance Standard compliance assessment was conducted.

The manager engaged with the industry via the local renewable energy associations in the market. In addition, it engaged with associations that work with anti-corruption, fair competition and anti-bribery. The associations provide insight into potential policy changes and give the manager a forum to influence.

The manager has a diverse group of almost 50 energy professionals in Finland, Spain, Hungary and Luxembourg working across finance, development, construction, operations, legal and more. Embedding ESG and sustainability into daily operations is integral to scaling operations. In the team's monthly knowledge-sharing sessions, the manager briefed the team on updates to policies, handbooks and templates or gave concrete case examples. Focused training sessions on specific topics were held to provide in-depth instruction and discuss opportunities to improve.

Especially to ensure compliance with the Minimum Safeguards, the manager continued its work on sustainable procurement processes. The manager focused on improving due diligence on the supply chain. The manager identifies that the opportunity to reduce its sustainability related risks are materially tied to the parties with which the investee companies contract. Subsequently, the manager focused on improving its standard, sustainability related contract terms and training its legal professionals on the implementation thereof.

During the year, the manager has continued and improved the development of its ESG data management by collecting site-specific real data on the platform maintained by Position Green.



### How did this financial product perform compared to the reference sustainable benchmark?

No reference benchmarks are used to measure the attainment of the sustainable objective.

How did the reference benchmark differ from a broad market index?

n/a

### 7

How did this financial product perform with regard to the sustainability indicators to determine the alignment of the reference benchmark with the sustainable investment objective?

n/a

- How did this financial product perform compared with the reference benchmark?
  n/a
- How did this financial product perform compared with the broad market index?
  n/a

Commission Delegated Regulation (EU) 2022/1288 of 6 April 2022, Table 1 Statement on principal adverse impacts of investment decisions on sustainability factors of Annex 1 Template principal adverse sustainability impacts statement. Definitions and formulas used in this statement can be found in Annex 1 of the Commission Delegated Regulation (EU) 2022/1288 and at the end of this document under the heading "Commission Delegated Regulation (EU) 2022/1288, Annex 1, definitions and formulas used in this statement".

Commission Delegated Regulation (EU) 2022/1288, Annex 1 Table 1

### Statement on principal adverse impacts of investment decisions on sustainability factors

Financial market participant Taaleri SolarWind III CEE SCSp (B276439)

### Summary

#### Description of measured principal adverse impacts:

Taaleri SolarWind III CEE SCSp considers the principal adverse impacts of its investment decisions on sustainability factors. The present statement is on the principal adverse impacts on sustainability factors of Taaleri SolarWind III CEE SCSp, managed by its fund manager Taaleri Energia Funds Management Ltd.

This statement on principal adverse impacts on sustainability factors covers the reference period from 1 January to 31 December 2024.

Actions taken, actions planned, and targets set for the next reference period are described in the table below. The fund manager will take active measures to reduce direct and indirect emissions in line with the fund manager's net-zero emissions target and sustainable investment objective.

#### Tiivistelmä

#### Kuvaus pääasiallisista haitallisista vaikutuksista kestävyystekijöihin

Taaleri SolarWind III CEE SCSp ottaa huomioon sijoituspäätöstensä pääasialliset haitalliset vaikutukset kestävyystekijöihin. Tämä ilmoitus on rahastonhoitajan Taaleri Energia Funds Management Oy:n SolarWind III CEE SCSp rahaston ilmoitus pääasiallisista haitallisista vaikutuksista kestävyystekijöihin.

Tämä ilmoitus pääasiallisista haitallisista vaikutuksista kestävyystekijöihin kattaa viitekauden, joka alkaa 1 päivänä tammikuuta ja päättyy 31 päivänä joulukuuta 2024.

Toteutetut toimet, suunnitellut toimet sekä seuraavalle raportointikaudelle asetetut tavoitteet on kuvattu alla olevassa taulukossa. Rahaston hoitaja on sitoutunut vähentämään rahaston sijoituskohteiden suoria ja epäsuoria päästöjä rahastonhoitajan nettonolla tavoitteen ja rahaston kestävän sijoitustavoitteen mukaisesti.

### Description of the principal adverse impacts on sustainability factors

#### Indicators applicable to investments in investee companies Impact Actions taken, and actions planned and targets Impact Adverse sustainability indicator Metric Explanation set for the next reference period 2024 2023 CLIMATE AND OTHER ENVIRONMENT-RELATED INDICATORS Pursuant to the GHG Protocol, only emissions caused directly by the fund are included in scope 1. All machines used for construction, are controlled by contractors and are therefore not included in scope 1 but in scope 3 emissions. As Scope 1 GHG emissions [tCo2e] 0.0 0.0 direct scope 1 emissions do not occur, the manager focuses on decreasing scope 3 emissions. During the reference period, the manager gathered relevant data to calculate the scope 2 emissions. For the next reference period, the manager aims to improve data collection Scope 2 GHG emissions [tCo₂e] Greenhouse 0.0 0.0 methods with its new ESG data management gas 1. GHG emissions tool. emissions During the reference period, the manager gathered relevant data to calculate the scope 3 emissions. For the next reference period, the manager aims to improve data collection Scope 3 GHG emissions [tCo₂e] 0.0 0.0 methods with its new ESG data management The manager gathered relevant data during the reference period to calculate the total GHG Total GHG emissions [tCo<sub>2</sub>e] 0.0 0.0 emissions. For the next reference period, the manager aims to improve data collection

							methods with its new ESG data management tool
	2.	Carbon footprint	Carbon footprint [tCO₂e/M€]	0.0	1 049	Figure from previous year is faulty, since there were no GHG emissions during 2023.	The manager gathered relevant data during the reference period. For the next reference period, the manager aims to improve data collection methods with its new ESG data management tool.
	3.	GHG intensity of investee companies	GHG intensity of investee companies	0.0	0.0		The manager gathered relevant data during the reference period. For the next reference period, the manager aims to improve data collection methods with its new ESG data management tool.
	4.	Exposure to companies active in the fossil fuel sector	Share of investments in companies active in the fossil fuel sector [%]	0.0	0.0		The indicator is not considered to be relevant, as 0% of the investments are in companies active in the fossil fuel sector.
	5.	Share of non-renewable energy consumption and production	Share of non-renewable energy consumption and non-renewable energy production of investee companies from non-renewable energy sources compared to renewable energy sources expressed as a percentage of total energy sources [%]	0.0	0.0		During the reference period, the manager ensured that all the relevant data is and would be available in the future.
	6.	Energy consumption intensity per high impact climate sector	Energy consumption in GWh per million EUR of revenue of investee companies, per high impact climate sector [GWh/M€]	0.0	0.0		During the reference period, the manager gathered relevant data to calculate the energy consumption intensity. For the next reference period, the manager aims to improve data collection methods with its new ESG data management tool.
Biodiversity	7.	Activities negatively affecting biodiversity-sensitive areas	Share of investments in investee companies with sites/operations located in or near to biodiversitysensitive areas where activities of those investee companies negatively affect those areas [%]	0.0	0.0		During the reference period, the manager ensured that no investments were made or developed in biodiversity-sensitive areas. For the next referece period, the manager aims to actively follow the regulation development related to biodiversity areas and ensure that new

							investments are not located in the biodiversity- sensitive areas.
Water	8.	Emissions to water	Tonnes of emissions to water generated by investee companies per million EUR invested, expressed as a weighted average [t/M€]	0.0	0.0		During the reference period, the manager gathered relevant data to calculate possible emissions.
Waste	9.	Hazardous waste and radioactive waste ratio	Tonnes of hazardous waste and radioactive waste generated by investee companies per million EUR invested, expressed as a weighted average [t/M€]	0.0	0.0		During the reference period, the manager gathered relevant data to calculate the hazardous waste and radioactive waste amount. During the next reference period, the manager intends to continue monitoring the investments' waste ratio and ensure that hazardous waste is treated appropriately.
	<u> </u>	INDICATORS FOR SC	CIAL AND EMPLOYEE, RESPECT FOR HUN	MAN RIGH	rs, anti-c	CORRUPTION AND A	NTI-BRIBERY MATTERS
	10.	Violations of UN Global Compact principles and Organisation for Economic Cooperation and Development (OECD) Guidelines for Multinational Enterprises	Share of investments in investee companies that have been involved in violations of the UNGC principles or OECD Guidelines for Multinational Enterprises [%]	0.0	0.0		The manager has ensured that comprehensive KYC and Due Diligence -processes have been completed for each investment. During the next reference period, the manager will continue to conduct regular checks on current investments where needed.
Social and employee matters	11.	Lack of processes and compliance mechanisms to monitor compliance with UN Global Compact principles and OECD Guidelines for Multinational Enterprises	Share of investments in investee companies without policies to monitor compliance with the UNGC principles or OECD Guidelines for Multinational Enterprises or grievance /complaints handling mechanisms to address violations of the UNGC principles or OECD Guidelines for Multinational Enterprises [%]	0.0	0.0		During the reference period, the manager has exercised full or joint control of all fund investments, whereby the manager applies its policies on its investment activities. In addition, through the Taaleri group whistleblowing channel, suspicion of a crime, violation or other misconduct may be reported anonymously. During the next reference period, the manager aims to improve its processes on sustainable procurement and implement these new practices in all procurement processes.
	12.	Unadjusted gender pay gap	Average unadjusted gender pay gap of investee companies	n/a	n/a		The indicator is not considered to be applicable due to the lack of employees.

	13.	Board gender diversity	Average ratio of female to male board members in investee companies, expressed as a percentage of all board members [%]	0.0	11.3%		As the positions are administrative, we do not consider the gender diversity impact to be material.
	14.	Exposure to controversial weapons (anti-personnel mines, cluster munitions, chemical weapons and biological weapons)	Share of investments in investee companies involved in the manufacture or selling of controversial weapons [%]	0.0	0.0		As 0% of the investments are in companies involved in the manufacture or selling of controversial weapons, the indicator is not considered to be relevant.
			Indicators applicable to investmen	nts in sovere	igns and su	pranationals	
Adve	erse su	stainability indicator	Metric	Impact 2023	Impact 2022	Explanation	Actions taken, and actions planned and targets set for the next reference period
Environmental	15.	GHG intensity	GHG intensity of investee countries	n/a	n/a		
	16.		Number of investee countries subject to social violations (absolute number and relative number divided by all investee countries), as referred to in international treaties and conventions, United Nations principles and, where applicable, national law	n/a	n/a		
			Indicators applicable to inve	estments in	real estate a	assets	
Adve	rse su	stainability indicator	Metric	Impact 2023	Impact 2022	Explanation	Actions taken, and actions planned and targets set for the next reference period
Fossil fuels	17.	Exposure to fossil fuels through real estate assets	Share of investments in real estate assets involved in the extraction, storage, transport or manufacture of fossil fuels	n/a	n/a		
Energy efficiency	18.	Exposure to energy-inefficient real estate assets	Share of investments in energy-inefficient real estate assets	n/a	n/a		
Other indicato  Reported in Ta		principal adverse impacts o		n/a	n/a		

### Description of policies to identify and prioritise principal adverse impacts on sustainability factors

Taaleri Solarwind III CEE SCSp (the "fund"), managed by Taaleri Energia Funds Management Oy (the "manager"), is committed to identifying, assessing, and prioritising the principal adverse impacts of the fund's investment decisions on sustainability factors.

Taaleri Energia's relevant policies:

- Taaleri Plc Sustainability Risk Policy (December 2023)
- Taaleri Plc Sustainability Policy (December 2023)
- Taaleri Code of Conduct (March 2024)
- Taaleri Energia Remuneration Policy (December 2024)
- Taaleri Energia ESG policy (October 2024)
- Taaleri Energia Partner Code of Conduct (April 2023)

The applicable governing bodies of either the manager or Taaleri Plc have approved these policies. The policies are updated regularly. We continuously strive to improve our policies and practices to identify and prioritise principal adverse impacts on sustainability factors, in line with our commitment to responsible investing and sustainable finance.

The allocation of responsibilities for implementing the policies is located within various governance structures. We define roles and responsibilities for inter alia the following functions and positions:

- 1) boards, CEOs, other management and investment committees;
- 2) internal control (compliance) and risk management representatives;
- 3) other specialists (such as ESG, legal and technical experts)

In addition, the responsibility for putting these policies into practice within our organisational strategies and processes lies with all our employees. We use a comprehensive, data-driven methodology to select the indicators referred to in Article 6(1), points (a), (b), and (c), and to identify and assess the principal adverse impacts on sustainability factors. The following stages are incorporated into our methodology.

- Data collection: we collect relevant data from investees and utilise industry benchmarks.
- Indicator selection: the fund has chosen to monitor and report in addition to the mandatory indicators two additional indicators. We have chosen the additional indicators based on their materiality, relevance, and alignment with industry standards and regulatory requirements. Additional principal adverse impact indicators have been determined through materiality analysis. The analysis identifies the key principal adverse impacts of the investee and within the financial sector in which the fund operates. The indicators also aim to support the fund's investment objective and do no significant harm principle.
- Risk assessment: we evaluate the probability of occurrence and the severity of adverse impacts, considering their potential remedability.
- Prioritisation: we prioritise the identified principal adverse impacts based on their influence, considering our investments' objectives and preferences. The manager is aware that some of the indicators may not be relevant to the fund, such as scope 1 emissions, investments in controversial weapons or companies active in the fossil fuel sector. This is due to the fund investment strategy to invest only in onshore wind and the fund's investment structure.

We use a combination of proprietary and external data sources to identify and assess the principal adverse impacts on sustainability factors. Our primary data sources include:

- Investee disclosures, such as annual reports and quarterly reporting,
- life cycle calculations to estimate Scope 3 emissions, and
- industry benchmarks and best-practice guidelines from relevant standard-setting bodies.

In cases where information relating to any of the indicators used is not readily available, we implement the following best efforts to obtain the information:

- direct engagement with investees, requesting relevant data and disclosures,
- conducting additional research, leveraging publicly available information and industry-specific knowledge, and
- collaborating with third-party data providers and external experts to supplement our data sources.

• The last option is to make reasonable assumptions based on industry averages, benchmarks, and best practices.

Due to the inherent limits of data collection, assumptions, and modelling approaches, our procedures are subject to an associated margin of error. However, we work to reduce this margin by continuously improving our techniques, regularly evaluating and updating our data sources, and consulting with other experts for validation.

### Engagement policies

The manager Taaleri Energia Fund Management Oy is committed to promoting responsible investment practices and effective and responsible engagement in its fund investments. The manager's policy is to make controlled investments, whereby we have the full ability to implement our policies on the activities of the investees and underlying investments. The manager is also committed to taking reasonable steps to reduce principal adverse impacts on sustainability factors from its investments.

The engagement in our investees includes the following activities:

- The manager monitors investees on relevant matters, including strategy, financial and non-financial performance, risk management, social and environmental impact, and corporate governance;
- The manager initiates and maintains a constructive dialogue with investees and partners on the aforementioned topics, as well as other areas of mutual interest;
- The manager collaborates with internal and external stakeholders, when appropriate, to promote the best interests of the investee company and its stakeholders;
- The manager manages conflicts of interest that may arise in our investments in order to protect the best interests of our investors and beneficiaries.

#### Our relevant policies:

- Taaleri Code of Conduct (March 2024)
  - o The Code of Conduct governs and describes the ethical principles that guide all our operations and apply to all staff. In addition, the Code of Conduct covers a description of sustainable business conduct and working with stakeholders.
- Taaleri Energia Partner Code of Conduct (April 2023)
  - o Partner Code of Conduct (PCoC) extends our corporate responsibility expectations to our business partners and defines the basic principles to which Taaleri Energia expects our partners to adhere.
- Taaleri Energia Funds Management Stakeholder Engagement Principles (May 2022)
  - o The Stakeholder Engagement Principles defines Taaleri Energia Ltd.'s approach to stakeholder engagement in the investments made by Taaleri Energia directly, indirectly or through its private equity funds.

In addition, the fund management applies additional policies and practices targeted at mitigating major negative impacts on sustainability factors and policies that guide the manager's actions.

The manager considers a range of indicators to identify and assess the adverse impacts of our investees, which include, but are not limited to:

- Greenhouse gas emissions and climate-related risks;
- Water usage and waste management;
- Biodiversity and ecosystem impacts;
- Labor practices and human rights;
- Health and safety;

- Gender equality and diversity;
- Supply chain management;
- Ethical conduct and anti-corruption measures;
- Board composition and corporate governance practices.

If principal adverse impacts and other major unfavourable consequences are not reduced over more than one reporting period and/or are not due to changes in absolute PAI values but rather changes in financial value-related calculation methodology, the manager will take the following actions:

- Re-evaluate our engagement strategy and consider alternative strategies to promote change, such as increased dialogue, and collaboration with other stakeholders.
- Re-evaluate our investment strategy and consider whether it is in the best interests of our investors and beneficiaries to maintain or adjust our exposure to the investee company.
- Engage with regulators, industry associations, or other relevant stakeholders to address systemic issues that may be hindering progress on reducing adverse impacts.

#### References to international standards

The manager commits to responsible business conduct and adheres to internationally recognised standards for due diligence and reporting. Our approach is designed to align with the objectives of the Paris Agreement, ensuring that our investments and business practices contribute to global climate goals and long-term sustainable growth. In addition, the manager participates in various ways to develop best practices in industry regulation and sustainability work.

We adhere to the following responsible business conduct codes and internationally recognised standards:

- UN Global Compact (UNGC)
- UN Guiding Principles on Business and Human Rights
- UN Convention against Corruption
- UN Rio Declaration on Environment and Development
- UN Sustainable Development Principles
- OECD Guidelines for Multinational Enterprises
- ILO Declaration on Fundamental Principles and Rights at Work
- International Bill of Human Rights
- Principles for Responsible Investment (PRI)
- Task Force on Climate-related Financial Disclosures (TCFD)
- Task Force on Nature-related Financial Disclosures (TNFD)
- Net Zero Asset Managers Initiative (NZAM)

We utilise the following indicators to assess the principal adverse impacts on sustainability factors and measure our adherence and alignment with the aforementioned codes and standards:

- Greenhouse gas emissions
- Carbon footprint
- Energy efficiency and renewable energy usage
- Waste management

Social and governance indicators, including diversity, labour rights, and anti-corruption measures

The manager assesses all investees within the fund, regardless of sector or size. We utilise credible third-party providers, public disclosures, and research to gather necessary data. In addition, we employ forward-looking scenario analysis testing to forecast the principal adverse impacts of investee companies on sustainability factors.

The standards referenced reflect the manager's approach to dealing with their investment decisions' economic, environmental, social, and governance-related sustainability factors. Compliance, reliability, and transparency are the basis of the manager's operations. In addition, compliance with legislation and responsible, ethical practices are the cornerstones of our business. Furthermore, responsible, ethical practices are strongly linked to stakeholder cooperation, reputation and the ability to conduct business in the financial markets. Sustainability issues are considered in all operations, and the 'do no significant harm' principle is applied throughout the life cycle of our investments.

The manager supports and follows the TCFD's proposal for data to be reported on the economic impacts of climate change. The TCFD-compliant climate risk assessment utilises the IPCC's forward-looking climate scenarios (RCP2.6-RCP8.5). In addition, the conducted climate risk assessments are aligned with the EU Taxonomy regulation EU/2020/852, the 'do no significant harm' technical screening criteria for the climate change mitigation objective. Furthermore, climate change risk assessments and the Net Zero Asset Managers initiative support the reporting on the indicator 'Share of investments in companies active in the fossil fuel sector' in Table 1 of Annex 1 to Regulation 2022/1288 and the indicator 'Investments in companies without carbon emission reduction initiatives' in Table 2 of Annex 1 to the same regulation and help to monitor developing of these principal adverse sustainability impacts.

Taaleri Plc has signed the Net Zero Asset Managers (NZAM) initiative, which aligns the emission reduction targets of the manager and its investments with the Paris Agreement. The initiative requires cutting emissions from the manager's activities, committing investees to reduce greenhouse gas emissions and setting a net zero emission plan and target. In addition, the manager continues to develop the measurement of the impacts to increase understanding of financed emissions and the impacts of the value chain and to reduce related principal adverse impacts.

Regular human rights risk analysis is carried out to assess compliance with the referenced commitments to evaluate the likelihood and severity of potential principal adverse impacts on society, good governance practices and human rights. This assessment proposes possible measures to prevent, mitigate or eliminate the principal adverse impacts.

The manager uses the sustainability frameworks described here to identify sustainability impacts related to investments and to use appropriate approaches to manage and address the principal adverse impacts. In addition, the manager monitors the evolution of the frameworks and general market developments concerning accountability and best practices and assesses the best way to take these standards into account in their activities.

#### Historical comparison

The manager has described the adverse impacts on sustainability factors for a period preceding this reporting period for which the information is disclosed in accordance with Article 6 provided in the section 'Description of principal adverse impacts on sustainability factors' in Table 1 of Annex I. There have been no major changes during the year to the indicators. The board compositions have also been changed, which is reflected in the average ratio of female to male board members.

Table 2

Additional climate and other environment-related indicators

Adverse sustainability impact	Adverse impact on sustainability factors (qualitative or quantitative)	Metric					
Indicators applicable to investments in investee companies							
	CLIMATE AND OTHER ENVIRONMENT-RELATED INDIC,	ATORS					
Emissions	Emissions of inorganic pollutants	Tonnes of inorganic pollutants equivalent per million EUR invested, expressed as a weighted average.					
	Emissions of air pollutants	Tonnes of air pollutants equivalent per million EUR invested, expressed as a weighted average.					
	Emissions of ozone-depleting substances	Tonnes of ozone-depteting substances equivalent per million EUR invested, expressed as a weighted average					
	4. Investments in companies without carbon emission reduction initiatives 2023; 0% 2024; 0%	Share of investments in investee companies without carbon emission reduction initiatives aimed at aligning with the Paris Agreement					
Energy performance	Breakdown of energy consumption by type of non-renewable sources of energy	Share of energy from non-renewable sources used by investee companies broken down by each non-renewable energy source					
Water, waste and material emissions	Water usage and recycling	Average amount of water consumed by the investee companies (in cubic meters) per million EUR of revenue of investee companies     Weighted average percentage of water recycled and reused by investee companies					
	7. Investments in companies without water management policies	Share of investments in investee companies without water management					
	8. Exposure to areas of high water stress	Share of investments in investee companies with sites located in areas of high water stress without a water management policy					
	9. Investments in companies producing chemicals	Share of investments in investee companies the activities of which fall under Division 202 of Annex I to Regulation (EC) No 1893/2006					
	10. Land degradation, desertification, soil sealing	Share of investments in investee companies the activities of which cause land degradation, desertification or soil sealing					
	11. Investments in companies without sustainable land/agriculture practices	Share of investments in investee companies without sustainable land/agriculture practices or policies					
	12. Investments in companies without sustainable oceans/seas practices	Share of investments in investee companies without sustainable oceans/sear					
	13 Non-recycled waste ratio	Tonnes of non-recycled waste generated by investee companies per million  EUR invested, expressed as a weighted average					
	14. Natural species and protected areas	1. Share of investments in investee companies whose operations affect threatened species 2. Share of investments in investee companies without a biodiversity protection policy covering operational sites owned, leased, managed in, or adjacent to, a protected area or an area of high biodiversity value outside protected areas.					

	15. Deforestation	Share of investments in companies without a policy to address deforestation
Green securities	16. Share of securities not issued under Union legislation on environmentally sustainable bonds	Share of securities in investments not issued under Union legislation on environmentally sustainable bonds
	Indicators applicable to investments in sovereigns and	supranationals
C		
Green securities	17. Share of bonds not issued under Union legislation on environmentally sustainable bonds	Share of bonds not issued under Union legislation on environmentally sustainable bonds
	Indicators applicable to investments in real estat	
Greenhouse gas emissions	18. GHG emissions	Scope 1 GHG emissions generated by real estate assets
Ŭ.		Scope 2 GHG emissions generated by real estate assets
		Scope 3 GHG emissions generated by real estate assets
		Total GHG emissions generated by real estate assets
Energy consumption	19. Energy consumption intensity	Energy consumption in GWh of owned real estate assets per square meter
Waste	20. Waste production in operations	Share of real estate assets not equipped with facilities for waste sorting and not covered by a waste recovery or recycling contract
Resource consumption	21. Raw materials consumption for new construction and major renovations	Share of raw building materials (excluding recovered, recycled and
resource consumption	The state of the s	biosourced) compared to the total weight of building materials used in new
		construction and major renovations
	22. Land artificialisation	Share of non-vegetated surface area (surfaces that have not been vegetated
Biodiversity	22. Latitu attiticatisation	in ground, as well as on roofs, terraces and walls) compared to the total

Table 3

Additional indicators for social and employee, respect for human rights, anti-corruption and anti-bribery matters

Adverse sustainability impact		Adverse impact on sustainability factors (qualitative or quantitative)	Metric
		Indicators applicable to investments ir	investee companies
Social and employee matters	2.	Rate of accidents 2023: 0.0% 2024: 0.0%	State of investments in investee companies without a workplace accident prevention policy  Rate of accidents in investee companies expressed as a weighted average
	3.	Number of days lost to injuries, accidents, fatalities or illness	Number of workdays tost to injuries, accidents, fatalities or illness of investee companies expressed as a weighted average
	4.	Lack of a supplier code of conduct	Share of investments in investee companies without any supplier code of conduct (against unsafe working conditions precarious work, child labour and forced labour)
	5.	Lack of grievance/complaints handling mechanism related to employee matters	Share of investments in investee companies without any grievance/complaints handling mechanism related to employee matter
	6. 7.	Insufficient whistleblower protection incidents of discrimination	Share of investments in entities without policies on the protection of whistleblowers  1. Number of incidents of discrimination reported in investee companies expressed as a weighted average 2. Number of incidents of discrimination leading to sanctions in investee companies expressed as a weighted average
	8.	Excessive CEO pay ratio	Average ratio within investee companies of the annual total compensation for the highest compensated individual to the median annual total compensation for all employees (excluding the highest-compensated individual)
Human Rights	9.	Lack of a human rights policy	Share of investments in entities without a human rights policy
	10.	Lack of due diligence	Share of investments in entities without a due diligence process to identify, prevent, mitigate and address adverse human rights impacts
	11.	Lack of processes and measures for preventing trafficking in human beings	Share of investments in investee companies without policies against trafficking in human beings
	12.		Share of investments in investee companies exposed to operations and suppliers at significant risk of incidents of child labour in terms of geographic areas or type of operation
	13.	Operations and suppliers at significant risk of incidents of forced or compulsory labour	Share of the investments in investee companies exposed to operations and suppliers at significant risk of incidents of forced or compulsory labour in terms in terms of geographic areas and/or the type of operation
	14.		Number of cases of severe human rights issues and incidents connected to investee companies on a weighted average basis
Anti-corruption and anti-bribery	15.	Lack of anti-corruption and anti-bribery policies	Share of investments in entities without policies on anti-corruption and anti-bribery consistent with the United Nations Convention against Corruption
	16.	Cases of insufficient action taken to address breaches of standards of anti-corruption and anti-bribery	Share of investments in investee companies with identified insufficiencies in actions taken to address breaches in procedures and standards of anti-corruption and anti-bribeny
	17.	Number of convictions and amount of fines for violation of anti-corruption and anti-bribery laws	Numbers of convictions and amount of fines for violations of anti-corruption and anti-bribery laws by investee companies
_		Indicators applicable to investments in sovereign	is and supranationals
Social	18.	Average income inequality score	The distribution of income and economic inequality among the participants in a particular economy including a quantitative indicator explained in the explanation column
	19.	Average freedom of expression score	quantitative insticator explained in the explantation countril  Measuring the extent to which political and civil society organisations can operate freely including a quantitative indicator explained in the explanation column

Human rights	20. Average human rights performance	Measure of the average human right performance of investee countries using a quantitative indicator explained in the explanation column
Governance	21. Average corruption score	Measure of the perceived level of public sector corruption using a quantitative indicator explained in the explanation column
	22. Non-cooperative tax jurisdictions	Investments in jurisdictions on the EU list of non-cooperative jurisdictions for tax purposes
	23. Average political stability score	Measure of the likelihood that the current regime will be overthrown by the use of force using a quantitative indicator explained in the explanation column
	24. Average rule of law score	Measure of the level of corruption, lack of fundamental rights, and the deficiencies in civil and criminal justice using a quantitative indicator explained in the explanation column

#### Commission Delegated Regulation (EU) 2022/1288, Annex 1, definitions and forumulas used in this statement:

For the purposes of this Annex, the following definitions shall apply:

(1)	'scope 1, 2 and 3 GHG emissions' means the scope of greenhouse gas emissions referred to in points (1)(e)(ii) to (iii) of Annex III to Regulation (EU) 2016/1011 of the European Parliament and of the Council <sup>1</sup> ;
(2)	'greenhouse gas (GHG) emissions' means greenhouse gas emissions as defined in Article 3, point (1), of Regulation (EU) 2018/842 of the European Parliament and of the Council <sup>2</sup> ;
(3)	'weighted average' means a ratio of the weight of the investment by the financial market participant in an investee company in relation to the enterprise value of the investee company;
(4)	'enterprise value' means the sum, at fiscal year-end, of the market capitalisation of ordinary shares, the market capitalisation of preferred shares, and the book value of total debt and non-controlling interests, without the deduction of cash or cash equivalents;
(5)	'companies active in the fossil fuel sector' means companies that derive any revenues from exploration, mining, extraction, production, processing, storage, refining or distribution, including transportation, storage and trade, of fossil fuels as defined in Article 2, point (62), of Regulation (EU) 2018/1999 of the European Parliament and of the Council <sup>3</sup> ;
(6)	'renewable energy sources' means renewable non-fossil sources, namely wind, solar (solar thermal and solar photovoltaic) and geothermal energy, ambient energy, tide, wave and other ocean energy, hydropower, biomass, landfill gas, sewage treatment plant gas, and biogas;
(7)	'non-renewable energy sources' means energy sources other than those referred to in point (6);
(8)	'energy consumption intensity' means the ratio of energy consumption per unit of activity, output or any other metric of the investee company to the total energy consumption of that investee company;
(9)	'high impact climate sectors' means the sectors listed in Sections A to H and Section L of Annex I to Regulation (EC) No 1893/2006 of the European Parliament and of the Council4;
(10)	'protected area' means designated areas in the European Environment Agency's Common Database on Designated Areas (CDDA);
(11)	'area of high biodiversity value outside protected areas' means land with high biodiversity value as referred to in Article 7b(3) of Directive 98/70/EC of the European Parliament and of the Council <sup>5</sup> ,

Regulation (EU) 2016/1011 of the European Parliament and of the Council of 8 June 2016 on indices used as benchmarks in financial instruments and financial contracts or to measure the performance of investment funds and amending Directives 2008/48/EC and 2014/17/EU and Regulation (EU) No 596/2014 (OJ L 171, 29.6.2016, p. 1).

Regulation (EU) 2018/842 of the European Parliament and of the Council of 30 May 2018 on binding annual greenhouse gas emission reductions by Member States from 2021 to 2030 contributing to climate action to meet commitments under the Paris Agreement and amending Regulation (EU) No 525/2013 (OJ L 156, 19.6.2018, p. 26).

Regulation (EU) 2018/1999 of the European Parliament and of the Council of 11 December 2018 on the Governance of the Energy Union and Climate Action, amending Regulations (EC) No 663/2009 and (EC) No 715/2009 of the European Parliament and of the Council, Directives 94/22/EC, 98/70/EC, 2009/31/EC, 2010/31/EU, 2012/27/EU and 2013/30/EU of the European Parliament and of the Council, Council Directives 2009/119/EC and (EU) 2015/652 and repealing Regulation (EU) No 525/2013 of the European Parliament and of the Council (OJ L 328, 21.12.2018, p. 1).

Regulation (EC) No 1893/2006 of the European Parliament and of the Council of 20 December 2006 establishing the statistical classification of economic activities NACE Revision 2 and amending Council Regulation (EEC) No 3037/90 as well as certain EC Regulations on specific statistical domains Text with EEA relevance (OJ L 393, 30.12.2006, p. 1-39).

Directive 98/70/EC of the European Parliament and of the Council of 13 October 1998 relating to the quality of petrol and diesel fuels and amending Council Directive 93/12/EEC (OJ L 350, 28.12.1998, p. 58).

(11)	ombionible water means an occurrence of priority substances and democratical and occurrence of priority substances and posterior and an occurrence of priority substances and posterior and an occurrence of priority substances and posterior and	
(13)	'areas of high water stress' means regions where the percentage of total water withdrawn is high (40-80%) or extremely high (greater than 80%) in the World Resources Institute's (WRI) Water Risk Atlas tool "Aqueduct";	
(14)	'hazardous waste and radioactive waste' means hazardous waste and radioactive waste;	
(15)	'hazardous waste' means hazardous waste as defined in Article 3(2) of Directive 2008/98/EC of the European Parliament and of the Council <sup>7</sup> ;	
(16)	'radioactive waste' means radioactive waste as defined in Article 3(7) of Council Directive 2011/70/Euratom <sup>8</sup> ;	
(17)	'non-recycled waste' means any waste not recycled within the meaning of 'recycling' in Article 3(17) of Directive 2008/98/EC;	
(18)	'activities negatively affecting biodiversity-sensitive areas' means activities that are characterised by all of the following:	
(a)	those activities lead to the deterioration of natural habitats and the habitats of species and disturb the species for which a protected area has been designated;	
(b)	for those activities, none of the conclusions, mitigation measures or impact assessments adopted pursuant to any of the following Directives or national provisions or international standards that are equivalent to those Directives have been implemented:	
	(i)	Directive 2009/147/EC of the European Parliament and of the Council <sup>9</sup> ;
	(ii)	Council Directive 92/43/EEC <sup>10</sup> ;
	(iii)	an Environmental Impact Assessment (EIA) as defined in Article 1(2), point (g), of Directive 2011/92/EU of the European Parliament and of the Council <sup>11</sup> ;
	(iv)	for activities located in third countries, conclusions, mitigation measures or impact assessments adopted in accordance with national provisions or international standards that are equivalent to the Directives and impact assessments listed in points (i), (ii) and (iii);
(19)		rsity-sensitive areas' means Natura 2000 network of protected areas, UNESCO World Heritage sites and Key Biodiversity Areas ('KBAs'), as well as other protected areas, as referred to in Appendix D of Annex II to Commission Delegated ion (EU) 2021/2139 <sup>12</sup> ;
(20)	'threate	ned species' means endangered species, including flora and fauna, listed in the European Red List or the IUCN Red List, as referred to in Section 7 of Annex II to Delegated Regulation (EU) 2021/2139;

'emissions to water' means direct emissions of priority substances as defined in Article 2(30) of Directive 2000/60/EC of the European Parliament and of the Council<sup>®</sup> and direct emissions of nitrates, phosphates and pesticides;

(12)

Directive 2000/60/EC of the European Parliament and of the Council of 23 October 2000 establishing a framework for Community action in the field of water policy (OJ L 327, 22.12.2000, p. 1).

Directive 2008/98/EC of the European Parliament and of the Council of 19 November 2008 on waste and repealing certain Directives (OJ L 312, 22.11.2008, p. 3).

Council Directive 2011/70/Euratom of 19 July 2011 establishing a Community framework for the responsible and safe management of spent fuel and radioactive waste (OJ L 199, 2.8.2011, p. 48).

<sup>9</sup> Directive 2009/147/EC of the European Parliament and of the Council of 30 November 2009 on the conservation of wild birds (OJ L 20, 26.1.2010, p. 7).

Council Directive 92/43/EEC of 21 May 1992 on the conservation of natural habitats and of wild fauna and flora (OJ L 206, 22.7.1992, p. 7).

Directive 2011/92/EU of the European Parliament and of the Council of 13 December 2011 on the assessment of the effects of certain public and private projects on the environment (OJ L 026, 28.1.2012, p. 1).

Commission Delegated Regulation (EU) 2021/2139 of 4 June 2021 supplementing Regulation (EU) 2020/852 of the European Parliament and of the Council by establishing the technical screening criteria for determining the conditions under which an economic activity qualifies as contributing substantially to climate change mitigation or climate change adaptation and for determining whether that economic activity causes no significant harm to any of the other environmental objectives (OJ L 442, 9,12,2021, p. 1).

(21)	'deforestation' means the temporary or permanent human-induced conversion of forested land to non-forested land;
(22)	'UN Global Compact principles' means the ten Principles of the United Nations Global Compact;
(23)	'unadjusted gender pay gap' means the difference between average gross hourly earnings of male paid employees and of female paid employees as a percentage of average gross hourly earnings of male paid employees;
(24)	'board' means the administrative, management or supervisory body of a company;
(25)	'human rights policy' means a policy commitment approved at board level on human rights that the economic activities of the investee company shall be in line with the UN Guiding Principles on Business and Human Rights;
(26)	'whistleblower' means 'reporting person' as defined in Article 5(7) of Directive (EU) 2019/1937 of the European Parliament and of the Council <sup>13</sup> ;
(27)	'inorganic pollutants' means emissions within or lower than the emission levels associated with the best available techniques (BAT-AEL) as defined in Article 3, point (13) of Directive 2010/75/EU of the European Parliament and of the Council 4, for the Large Volume Inorganic Chemicals- Solids and Others industry;
(28)	'air pollutants' means direct emissions of sulphur dioxides (SO <sub>2</sub> ), nitrogen oxides (NO <sub>2</sub> ), non-methane volatile organic compounds (NMVOC), and fine particulate matter (PM <sub>2,9</sub> ) as defined in Article 3, points (5) to (8), of Directive (EU) 2016/2284 of the European Parliament and of the Council <sup>15</sup> , ammonia (NH <sub>3</sub> ) as referred to in that Directive and heavy metals (HM) as referred to in Annex I to that Directive;
(29)	'ozone depletion substances' mean substances listed in the Montreal Protocol on Substances that Deplete the Ozone Layer.

For the purposes of this Annex, the following formulas shall apply:

(1) 'GHG emissions' shall be calculated in accordance with the following formula:

$$\sum_{n}^{i} \left(\frac{current\ value\ of\ investment_{i}}{investee\ company's\ Scope(x)\ GHG\ emissions_{i}}\right)$$

(2) 'carbon footprint' shall be calculated in accordance with the following formula:

$$\frac{\sum_{n}^{i} \left(\frac{current\ value\ of\ investment_{i}}{investee\ company's\ Scope\ 1, 2\ and\ 3\ GHG\ emissions_{i}}\right)}{current\ value\ of\ all\ investments\ (\in\!M)}$$

(3) 'GHG intensity of investee companies' shall be calculated in accordance with the following formula:

$$\sum_{n}^{i} \left( \frac{current\ value\ of\ investment_{i}}{current\ value\ of\ all\ investments\ (\in\!M)} \times \frac{investee\ company's\ Scope\ 1,2\ and\ 3\ GHG\ emissions_{i}}{investee\ company's\ \in\!M\ revenue_{i}} \right)$$

Directive (EU) 2019/1937 of the European Parliament and of the Council of 23 October 2019 on the protection of persons who report breaches of Union law (OJ L305, 26.11.2019, p. 17).

Directive 2010/75/EU of the European Parliament and of the Council of 24 November 2010 on industrial emissions (integrated pollution prevention and control) (OJ L 334, 17.12.2010, p. 17).

Directive (EU) 2016/2284 of the European Parliament and of the Council of 14 December 2016 on the reduction of national emissions of certain atmospheric pollutants, amending Directive 2003/35/EC and repealing Directive 2001/81/EC (Text with EEA relevance), OJ L 344, 17.12.2016, p. 1–31

(4) 'GHG intensity of sovereigns' shall be calculated in accordance with the following formula:

$$\sum_{n}^{i} \left( \frac{current \ value \ of \ investment_{i}}{current \ value \ of \ all \ investments} ( \underbrace{\in \!\! M})^{\times} \times \frac{The \ country's \ Scope \ 1, 2 \ and \ 3 \ GHG \ emissions_{i}}{Gross \ Domestic \ Product_{i}( \underbrace{\in \!\! M})} \right)$$

(5) 'inefficient real estate assets' shall be calculated in accordance with the following formula:

((Value of real estate assets built before 31/12/2020 with EPC of C or below) + (Value of real estate assets built after 31/12/2020 with PED below NZEB in Directive 2010/31/EU))

Value of real estate assets required to abide by EPC and NZEB rules

For the purposes of the formulas, the following definitions shall apply:

- (1) 'current value of investment' means the value in EUR of the investment by the financial market participant in the investee company,
- (2) 'enterprise value' means the sum, at fiscal year-end, of the market capitalisation of ordinary shares, the market capitalisation of preferred shares, and the book value of total debt and non-controlling interests, without the deduction of cash or cash equivalents;
- (3) 'current value of all investments' means the value in EUR of all investments by the financial market participant;
- (4) 'nearly zero-energy building (NZEB)', 'primary energy demand (PED)' and 'energy performance certificate (EPC)' shall have the meanings given to them in paragraphs 2, 5 and 12 of Article 2 of Directive 2010/31/EU of the European Parliament and of the Council<sup>16</sup>.

-

Directive 2010/31/EU of the European Parliament and of the Council of 19 May 2010 on the energy performance of buildings (recast) (OJ L 153, 18.6.2010, p. 13)